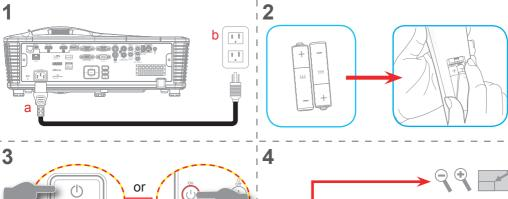
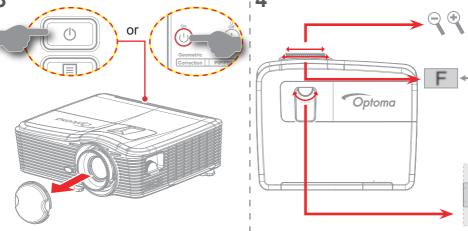
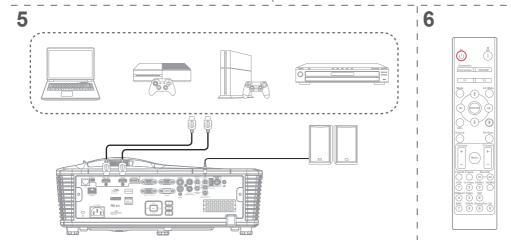
Basic user manual









Safefy information

- Before operating the projector it is essential to read the full safety information in the user manual. This can be found on our website www.optoma.com
 Do not block any ventilation openings.
- Do not place the projector on an unstable surface. The projector may fall over resulting in injury or the projector may become damaged.

- Do not look into straight into the projector lens during operation. The bright light may harm your eyes.

 Disconnect the power plug from AC outlet if the product is not being used for a long period of time.

 Remove battery/batteries from remote control before storage. If the battery/batteries are left in the remote for long periods, they may leak.





Safefy information

- Before operating the

- damaged.

 Do not look into straight into the projector lens during operation. The br Disconnect the power plug from AC outlet if the product is not being us Remove battery/batteries from remote control before storage. If the battery

Basic user manual

- Safefy information Before operating the projector it is essential to read the full safety www.optoma.com

- Safefy information
- Individual to the control of the con

Basic user manual

- Before operating the projector it is es www.optoma.com

Safefy information

Safefy information

- Before operating the www.optoma.com

Safefy information

- setore operating the projector it is es www.optoma.com

- www.00futnaeous
 Do not block any ventilation openings.
 Do not place the projector on an unstable surface. The projector insy
 damaged.
 Do not look into straight into the projector lens during operation. The I
- Basic user manual

Safefy information

- Before operating the project www.optoma.com
- Do not block any ventilation opening Do not place the projector on an uni-damaged.

- Before operating the projector it is essential to read the full so

Safefy information

- Before operating the www.optoma.com
- symulocities.com
 Do not block any vertilation openings.
 Do not place the projector on an unstable surface. The projector may fall over resulting in injury
 Do not book into straight into the projector lens during operation. The bright light may harm your
 Disconnect the power plug from AC outlet if the product is not being used for a long period of it
 Remove batterybrateries from remote control before storage. If the battery betteries are left in the re-

- The description of the description on an unstable surface. The projector may fall over resulting in if dismagned to not look into straight into the projector lens during operation. The bright light may harm blaconnect the power plus from AC outlet if the product is not being used for a long period. Remove battlerybutteries from render contribute between It the battlerybutters are left in it.

- Basic user manual

Safefy information

Before operating the projector it is es www.optoma.com

- www.opcoma.com
 Do not block any vertilisation openings.
 Do not plock any vertilisation openings.
 Do not plock any vertilisation on an unstable surface. The projector may fall over resulting in injury or
 Do not look into starget into the projector lens during operation. The bright light may harm your ey
 Disconnect the power plug from AC outlet if the product is not being used for a long period of time.
 Remove batterly butteries from remote control before storage. If the batterly batteries are lief in the remove.

- Before operating the p www.optoma.com
- SWINDOWNMAN AND WASHINGTON TO A THE ARTHUR AND A THE ARTH

Safefy information

- Do not block any ventilation openir Do not place the projector on an un
- aight into the projector lens during operation. The bright light m wer plug from AC outlet if the product is not being used for a lor

- - Safefy information

aight into the projector lens during operation wer plug from AC outlet if the product is not b

Basic user manual

Safefy information

Basic user manual

Safefy information

Basic user manual

Safefy information

Safefy information

Basic user manual

Safefy information

www.optoma.com

Do not block any ver Do not place the proj damaged

www.optoma.com

Before operating the www.optoma.com

Before operating the www.optoma.com

www.optoma.com

Before operating the www.optoma.com

www.optoma.com

Do not look into straight into the Disconnect the power plug fro Remove battery/batteries from

to the projector lens during operation.

from AC outlet if the product is not be

Before operating the www.optoma.com

- Do not block any ventilation openings.
 Do not place the projector on an unstable surface. The projector m damaged.
 Do not look into straight into the projector lens during operation. Tr

Basic user manual

- www.optoma.com
- www.opforms.com
 Do not block any ventilation openings.
 Do not block any ventilation openings.
 Do not block any ventilation of an unstable surface. The projector may fall over resulting in injury or
 Do not look into straight into the projector lens during operation. The bright light may harm your ey
 Disconnect the power plus from ACO uttel if the product is not being used for a long period of time.
 Remove battley/buttelser from remote control before strange. If the batterybutteries ex left in the remove

- Before operating th www.optoma.com
- With additionables.

 Do not block any eventiation opening.
 Do not block any eventiation opening.
 Do not block any eventiation opening.
 Do not block any eventiation of the projector on an untable surface. The projector may fall over resulting in injury or damaged.
 Do not book to standing link to the projector ferm during openation. The bright light may harm your eye Disconnect the power page from AC outlet if the product is not being used for a long period of time.

 The projector is the projector of the projector is not being used for a long period of time.

